

GOVERNMENT OF KARNATAKA

DEPARTMENT OF HEALTH & FAMILY WELFARE

COVID-19

MEDIA BULLETIN

DATE: 15-05-2023

The first case of Corona Virus infection, which has caused a pandemic resulting in catastrophic health implications and human miseries throughout the globe, was detected in state on 08.03.2020. It was a case of international traveler returning to Bengaluru Urban.

A robust surveillance system with elaborate contingency plan is in place for limiting the spread of the disease.

In the fight against COVID-19 pandemic an effective intervention in the form of COVID vaccination has been implemented in Karnataka since January 16th 2021 as per Government of India operational guidelines.

The state is addressing the ongoing challenge of COVID 19 through the 5 pillars of Management i.e., "Test- Track- Treat- Vaccinate and Adherence to COVID Appropriate Behaviour".

1	Today's Discharges	118
2	Total Discharges	4047160
3	Today's Tests Conducted	1421
4	Total Tests Conducted	70778975
5	Today's Positives	55
6	Total Active Cases	321
7	Deaths Reported Today	0
8	Total Covid Deaths	40311
9	Total Positive Cases	4087834
10	Positivity Rate for the day	3.87%
11	Weekly Total Positivity Rate [#]	1.42%
12	Case Fatality Rate (CFR) for the day	0.00
13	Weekly Case Fatality Rate [#]	0.00

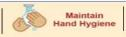
From 09-05-2023 to 15-05-2023

		CUMULATIVE						
SI. No	Intl Airport	No of Intl flights	No of passengers	Passenger tested	Result Recived	Positive Reports	Positive (May -2023)	Positive since 2020
1	Bengaluru	35	7590	157	118	0	9	3668
2	Managaluru	5	747	16	0	0	0	678

	Particulars	Cumulative
Α	Total Passengers screened at Air ports	2921916
В	Total Passengers tested at Airports	85088

Date: 15-05-2023







Source: CoWIN Portal district wise report								
	Day 849 (till 3:30 PM)	Cumulative (16.01.2021 to 15.05.2023)						
Achievement of HCW 1st dose	0	766654						
Achievement of HCW 2nd dose	0	767122						
Achievement of HCW Precaution Dose	0	545259						
Achievement of FLW 1st dose	0	946409						
Achievement of FLW 2nd dose	0	949625						
Achievement of FLW Precaution Dose	0	610748						
Achievement of 12-14 years 1st dose	0	2325333						
Achievement of 12-14 years 2nd dose	2	2150872						
Achievement of 15-17 years 1st dose	1	2816436						
Achievement of 15-17 years 2nd dose	0	2719848						
Achievement of 18-44 years 1st dose	0	29396801						
Achievement of 18-44 years 2nd dose	0	29576410						
Achievement of 44-59yrs 1st dose	0	11601260						
Achievement of 44-59yrs 2nd dose	1	11776644						
Achievement of above 60 years 1st dose	1	7321569						
Achievement of above 60 years 2nd dose	0	7450863						
Achievement of 18+ years Precaution Dose	4	6716681						
Achievement of 60+ years Precaution Dose	0	3711336						
Achievement of > 45 years 1st dose	1	18922829						
Achievement of > 45 years 2nd dose	1	19227507						
Total 1st dose administered	2	55174462						
Total 2nd dose administered	3	55391384						
Total Precaution Doses administered	4	11584024						
Total Achievement	9	122149870						
Severe AEFIs	0	2						
Serious AEFIs	0	23						

LABORATORY DATA

Test done details -14-05-2023

Date	Rapid Antigen Detection Test	RT PCR & Other methods	Total Test
Today	701	720	1421
Cumulative Total (For 2023 till today)	431585	616842	1048427
Cumulative Total (For 2022)	3165442	9977684	13143126
Cumulative Total (For year 2021)	6954678	35436679	42391357
Cumulative Total (for year 2020)	3726803	10469262	14196065
Cumulative Total (Tilldate)	14278508	56500467	70778975

	Genome Sequencing COVID -19 Variants identified till date.										
SI. No.		March 2021- Dec- 2021		Jan-2022- Dec-2022		Jan-Mar-2023		Apr-23		Grand Total	
	VoC/VoI	VOC reported	% contribution	VOC reported	% contribution	VOC reported	% contribution	VOC reported	% contribution	VOC reported	% contribution
1	Alpha	156	3.50%	-	-	-		-		156	0.78%
2	Beta	8	0.20%	-	-	-		-		8	0.03%
3	Delta & its Sublineages	4027	90.70%	599	4.02%					4626	23.09%
4	Others (ETA/kappa/ pango)	184	4.10%	961	6.45%	115	26.86%	32	11.30%	1292	6.45%
5	Omicron of Which	66	1.50%	13319	89.50%	313	73.13%	251	88.69%	13949	69.63%
5a	BA 1.1.529	62	93.90.%	1809	13.58%	2	0.63%			1873	13.42%
5b	BA1	4	6.10%	132	0.99%					136	0.97%
5c	BA2	-		9904	74.53%	16	5.11%			9920	71.11%
5d	BA3	-	-	19	0.14%		0.00%	2	0.79%	21	0.15%
5e	BA4	-	-	102	0.76%	0	0.00%			102	0.73%
5F	BA5	-	-	1132	8.49%		0.00%			1132	8.11%
	(i) XBB			221	1.65%	295	94.24%	158	99.20%	765	5.48%
	Total	4441		14879		428		283		20031	

^{*}Data received from SSU.









Programmatic Updates

Mental Health Counselling Data (held on 14.05.2023)

No of patients counselled	Cumulative No of patients counselled
20	2808459

1	Karnataka has operationalised State Control Room & District Control Room for real time monitoring, address COWIN portal issues, AEFI queries and media scanning.
02	"Corona Watch" Mobile AP-P- can be downloaded from https://covid19.karnataka.gov. in In this app you can see
	the spots visited by Positive Patients up to 14 days Prior to testing Positive. Also, it shows the nearest First
	Respondent Hospitals and Helpline numbers.
03	During the COVID-19 lockdown period, for assisting public on fever, cold, cough & respiratory Problems
	a unique helpline Number 14410 called "Apthamitra" has been started by Government of Karnataka. 210 lines
	have been reserved for receiving calls of COVID-19.
04	To know the Result of the Covid test using SRF ID, please followthe link-
	https://www.covidwar.karnataka.gov.in/service1

Appeal to Public: Any individual who has been in personal contact with COVID-19 infected person must remain in Home Isolation irrespective of having any symptoms or not. Also, should self-notify if symptomatic to nearest Government Hospital or free call "Aptamitra" Helpline 14410. Follow COVID appropriate behavior such as maintain personal hygiene, wear mask covering both nose and mouth, use tissue paper/handkerchief while coughing or sneezing, frequently wash hands with soap and water or use hand sanitizer, maintain social distance and avoid attending mass social gatherings etc.,

All the Guidelines and Advisories are available at State Health and Family Welfare Department Website:

https://karunadu.karnataka.gov.in/hfw/kannada/Pages/covid-19.aspx

Govt. of Karnataka Official COVID-19 Information Website:

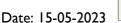
http://covid19.karnataka.gov.in

Date: 15-05-2023

COVID-19 Vaccination Program Information:

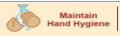
Cumulative till 15.05.2023, 3:30 PM (Source: District wise coverage in CoWIN Portal) Achievement of 12-14 Achievement of 15-17 Achievement of 18-44 Achievement of 45+ years **Total Achievement** District ment Health Care Worker of 60+ years Total Doses SLNe 1st Dose 2nd Dose BBMP 382052 373683 Belagavi Mysore Bellary Tumkur Kalaburgi Vijayapura Dakshina Kannada Dharwad Hassan Bagalkot Mandya Raichur Bangalore Urban Chitradurga Shimoga Bidar Davanagere Kolar Koppal Uttar Kannada Udupi Chikkaballapur Yadgir Bangalore Rural Ramanagara Chikamagalu Gadad Chamarajanaga Kodagu 2325333 2150872

District wise COVID-19 vaccination coverage











	Districtwise Abstract of COVID-19								
SI. No	District Name	Today's Positives	Total Positives	Today's Discharges	Total Discharges	Total Active Cases	Today's Reported Covid Deaths	Total Covid Deaths	Death due to Non-Covid reasons
1	Bagalakote	0	41318	0	40946	3	0	369	0
2	Ballari	0	117797	2	115995	7	0	1793	2
3	Belagavi	0	101943	0	100932	3	0	1006	2
4	Bengaluru Rural	1	80800	13	79876	10	0	914	0
5	Bengaluru urban	48	1886476	64	1869283	193	0	16999	1
6	Bidar	0	30117	0	29693	0	0	420	4
7	Chamarajanagara	0	44473	0	43934	0	0	528	11
8	Chikkaballapura	1	56261	0	55797	1	0	462	1
9	Chikkamagaluru	0	58291	0	57884	0	0	407	0
10	Chitradurga	0	46716	0	46473	1	0	242	0
11	Dakshina Kannada	1	137318	0	135445	8	0	1855	10
12	Davanagere	0	58507	0	57871	7	0	629	0
13	Dharwada	0	86533	0	85112	1	0	1413	7
14	Gadag	0	30725	0	30385	1	0	339	0
15	Hassana	0	146016	1	144702	3	0	1309	2
16	Haveri	0	27304	0	26628	0	0	676	0
17	Kalaburagi	1	78015	1	77112	8	0	895	0
18	Kodagu	0	50929	0	50574	0	0	354	1
19	Kolara	0	64387	0	63720	0	0	667	0
20	Koppala	0	41621	0	41076	0	0	545	0
21	Mandya	0	102527	0	101815	0	0	712	0
22	Mysuru	1	234494	4	231904	14	0	2576	0
23	Raichuru	0	46484	0	46112	2	0	370	0
24	Ramanagara	0	31352	1	31003	0	0	349	0
25	Shivamogga	0	86139	18	84947	41	0	1150	1
26	Tumakuru	1	160983	7	159753	5	0	1225	0
27	Udupi	1	96507	0	95952	5	0	550	0
28	Uttara Kannada	0	72306	7	71480	6	0	820	0
26	Vijayanagar	0	148	0	146	2	0	0	0
30	Vijayapura	0	41283	0	40760	0	0	523	0
31	Yadagiri	0	30028	0	29817	0	0	211	0
32	Others*	0	36	0	33	0	0	3	0
	Total	55	4087834	118	4047160	321	0	40311	42











Annexure – I

Today's Discharges							
Sl.No	District Name	Total	Patient Number*				
1	Bagalakote	0	0				
2	Ballari	2	4144181 4144183				
3	Belagavi	0	0				
4	Bengaluru Rural	13	4144075 4144186 4144192 4144193 4144194 4144195 4144150 4144290 4144292 4144295 4144297 4144298 4144300				
5	Bengaluru Urban	64	4144101 4144103 4144120 4144126 4144184 4144187 4144189 4144196 4144200 4144201 4144202 4144204 4144206 4144137 4144138 4144142 4144146 4144149 4144152 4144102 4144114 4144207 4144214 4144218 4144116 4144117 4144123 4144130 4144131 4144132 4144136 4144144 4144154 4144100 4144106 4144112 4144129 4144134 4144135 4144139 4144141 4144143 4144153 4144160 4144162 4144163 4144171 4144172 4144177 4144178 4144188 4144190 4144191 4144197 4144199 4144208 4144210 4144211 4144212 4144213 4144217 4144220 4144221 4144306				
6	Bidar	0	0				
7	Chamarajanagara	0	0				
8	Chikkaballapura	0	0				
9	Chikkamagaluru	0	0				
10	Chitradurga	0	0				
11	DakshinaKannada	0	0				
12	Davanagere	0	0				
13	Dharwada	0	0				
14	Gadag	0	0				
15	Hassana	1	4144147				
16	Haveri	0	0				
17	Kalaburagi	1	4144145				
18	Kodagu	0	0				
19	Kolara	0	0				
20	Koppala	0	0				
21	Mandya	0	0				
22	Mysuru	4	4144203 4144205 4144209 4144215				
23	Raichuru	0	0				
24	Ramanagara	1	4144105				
25	Shivamogga	18	4144173 4144175 4144180 4144182 4144155 4144159 4144237 4144240 4144241 4144242 4144243 4144246 4144247 4144250 4144251 4144256 4144267 4144269				
26	Tumakuru	7	4144508 4144512 4144494 4144495 4144497 4144500 4144505				
27	Udupi	0	0				
28	Uttara Kannada	7	4144330 4144388 4144391 4144406 4144409 4144413 4144386				
29	Vijayanagar	0	0				
30	Vijayapura	0	0				
31	Yadagiri	0	0				
	Total	118					

^{*} Patient numbers are State P Code

Annexure – 2

No COVID-19 Death reported today.

Date: 15-05-2023

